

# **T255 – Firhouse Road, Dublin 24**Proposed Site Lighting Layout & Report

Date: 01/06/2022

Status S2 Revision P01



## **NOTICE**

This document has been produced by O'Connor Sutton Cronin & Associates for its client Bluemont Developments LTD. It may not be used for any purpose other than that specified by any other person without the written permission of the authors.



## **DOCUMENT CONTROL & HISTORY**

OCSC Job No.: T255		L252 Code	SO Originator	X Zone Volume	Level	A File Type	т Role Type	Number 10001	Status /		Cod Revision
Rev.	S	tatus	Autho	rc	Che	cked	Δι	uthorised	4	Teer	ie Date
ICV.		tutus	Autilo	13	Cite	cica			•	1330	ac Dute
P01	S2		G.M.		W.F.		W.F.			06/0	1/22
Rev	Suit Cod	ability e	Author		Checke	r	Auth	orised		Issu	e Date



This page is intentionally left blank for double sided printing.



# **Contents**

1.	SITE LIGHTING OVERVIEW	.6
2.	DESIGN CRITERIA	.6
3.	DESIGN PARAMETERS	.6
4.	LIGHT FITTINGS	.7
5.	RESULTS	10
6.	CONCLUSION	13
Tab	ble 1 – EN 13201-1-5-Table 3 – Class P Lighting Table	13



#### 1. SITE LIGHTING OVERVIEW

The purpose of this report is to present the lighting design aiming to achieve as follows:

- •Provide adequate illumination to contribute towards the safe use of all public roads, footpaths, and cycle paths by vehicles and bicycles;
- •Provide adequate illumination to contribute towards the safe use of all walkways and footpaths by pedestrians;
- Contain the lighting within the site boundary;
- •Minimise light pollution and visual glare to residents and neighbouring areas; Take account of ecological factors such as local bat populations;
- •Provide a visually stimulating environment; Enhance security.

This document shall be read in conjunction with the drawing number: T255-OCSC-XX-XX-SK-E-0001.

#### 2. **DESIGN CRITERIA**

The predicted performance of the external lighting installation has been assessed in detail using lighting simulation software. The software used for this study is Lighting Reality<sup>1</sup>.

The design criteria applied to the proposed street lighting installation shall be in accordance with BS 5489-1:2003 Code of practice for the design of road lighting, CIBSE Guide to the Lighting of Urban Areas, NSAI EN I.S. 13201-2 Road Lighting Performance Requirements, General Specification for Public Lighting Design and South Dublin County Council Public Lighting Guideline. Additionally, the proposed design shall be compliant with the ecology report for the site.

OCSC calculations were carried out to evaluate the light levels within the premises. The light fitting was chosen to limit any excessive light trespass that may impinge upon the residential amenity of housing units sitting next to the development.

#### 3. **DESIGN PARAMETERS**

- BS 5489-1:2003 Code of practice for the design of road lighting;
- CIBSE LG 9 Lighting for communal residential buildings;
- IS 10101: 2020;
- NSAI EN I.S. 13201-1 Part 2 Road lighting. Performance requirements;
- NSAI EN I.S. 13201-1 Part 3 Road lighting. Calculation of performance;
- NSAI EN I.S. 13201-1 Part 4 Road lighting. Methods of measuring lighting performance;
- Technical Guidance Document M Access and Use;
- South Dublin County Council Public Lighting Guideline.

<sup>&</sup>lt;sup>1</sup> Lighting Reality Version 2.1 – Software for development of Outdoor Site Lighting Design.



#### 4. LIGHT FITTINGS

#### THORN R2L2

#### 96265888 R2L2 S 12L35 730 WS BS 3550 CL2 GY



#### R2L2

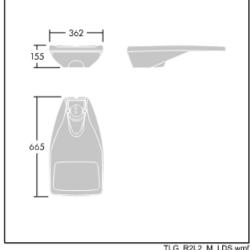
A small size LED road lighting lantern with 12 LEDs driven at 350mA with Wide Street optic. LED driver Programmable. Class II electrical, IP66, IK08. Housing: diecast aluminium (EN AC-44300), powder coated textured light grey. Enclosure: tempered flat glass. Screws: stainless steel, Ecolubric® treated. Post top (Ø60/76mm, tilted 0°/5°/10°) or lateral (Ø34/42/49/60mm, tilted 0°/-5°/-10°/-15°) mounting. For lateral mounting to Ø34/42mm spigots an adaptor (59005840 R2L2 MA34/42 NPA) should be ordered separately. Equipped with 50% power reduction circuit, effective 3 hours before and 5 hours after a calculated midnight. It can be deactivated at installation with an easily accessible internal switch. Complete with 3000K LED.

Dimensions: 655 x 362 x 155 mm Luminaire input power: 15 W Luminaire luminous flux: 1856 lm Luminaire efficacy: 124 lm/W

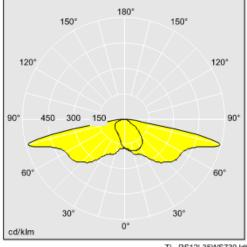
Weight: 8.89 kg Scx: 0.05 m<sup>2</sup>



TLG\_R2L2\_F\_SPDB.jpg



TLG\_R2L2\_M\_LDS.wmf



TL RS12L35WS730.ldt

Lamp position: STD - standard

Light Source: LED

Luminaire luminous flux\*: 1856 lm Luminaire efficacy\*: 124 lm/W Colour Rendering Index min.: 70

Correlated colour temperature: 3000 Kelvin

Chromaticity tolerance (initial MacAdam): 5 Rated useful life (B10)\*:

L90 100000h at 25°C Ballast: 1x LED\_DRV OT 4DIM

Luminaire input power\*: 15 W Power factor = 0.95

Dimming: PROG

LOR: 1,00 ULOR: 0,00 DLOR: 1,00



# EyeKon LED

# THORN

## 92900866 EYE HA LED1050-840 COR MWS L ANT



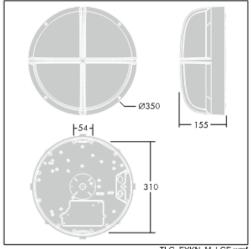
#### EyeKon LED

Round, impact resistant LED bulkhead luminaire. Electronic, fixed output control gear. Class I electrical, IP65, IK10. Body: large size, die-cast aluminium (LM6), powder coated anthracite. Diffuser: opal polycarbonate with die-cast aluminium halo-visor feature. Electrical connection via 3 x 2 x 2.5mm² terminal block. With integral motion sensor for corridor function control (master). Complete with 4000K LED.

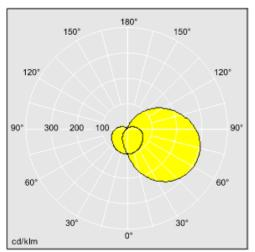
Dimensions: Ø340 x 155 mm Luminaire input power: 16 W

Weight: 3.6 kg





TLG EYKN M LGE.wmf



TLG\_SP\_0042778.ldt

Lamp position: STD - standard Light Source: LED Luminaire luminous flux\*: 1050 li

Luminaire luminous flux\*: 1050 lm Luminaire efficacy\*: 66 lm/W Colour Rendering Index min.: 80

Ballast: 1 x 89800177 EMpowerLED 15W CLE CPS

Correlated colour temperature: 4000 Kelvin Chromaticity tolerance (initial MacAdam): 3

Rated median useful life\*: L90 50000h at 25°C Luminaire input power\*: 16 W Dimming: FO

LOR: 1,00 ULOR: 0,31 DLOR: 0,69

This product contains a light source of energy efficiency class C.



# **LUMINAIRE RESIDENZA**

10.10951.0V078 LEVO3 15W SKII (3000K)/08

.hess

Luminaire RESIDENZA Constructed of aluminium casting Cover of PMMA ø 200 mm, clear Cap made of aluminium sheet Light distribution: rotationally symmetric (Characteristic: For place illumination) Elec. equip.: LED LEVO3 O8 approx. 15W (3000K) With electronical ballast (220-240V/50-60Hz) - with CLM (245-350mA, 15-20W) - without CLM (245mA, 15W) Ingress protection IP65, protection rating II Following versions are available: Without dimming and without CLM (luminous output degradation compensation) OR with dimming via DALI, StepDim or AstroDim AND/OR with CLM (please specify on your purchase order!) Universal housing fits pole spigot ø 60,3 - 82,5 mm (Without requiring an adapter) ==> pre-wired (6000 mm) Colour: DB 703 or all RAL- (classic- single shades),



#### Technical data

LED Lifetime L8o B1o / 100.000h - TA ←=25° C

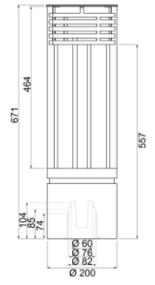
L70 B10 / 50.000h - TA >25 - <=50°C

Rated input power 15 W Ingress protection IP65 Safety class II ULOR 2,5% IK-Value IK07

Hess-DB and Hess-Glimmer-colours.
RAL pearl-mica-metallic-shades on request.

Variant Without diffuseer

Glass surface clear
Height [mm] 671
Area exposed to wind 0,005 m²
Spigot ø in [mm] 60,3-82,5





# 5. **RESULTS**

## Layout

ID	Туре	Х	Y	Height	Angle	Tilt	Cant	Out-	Target	Target	Target
								reach	х	Υ	z
1	В	29.33	65.27	4.00	288.00	0.00	0.00	0.00			
2	В	35.29	60.06	4.00	0.00	0.00	0.00	0.00			
5	Α	39.98	23.36	6.00	115.00	0.00	0.00	1.00			
4	D	71.94	40.14	8.00	202.00	0.00	0.00	1.00			
7	F	20.17	66.75	10.00	326.00	0.00	0.00	0.00			
8	F	25.21	74.30	10.00	340.00	0.00	0.00	0.00			
7	В	34.86	49.84	4.00	0.00	0.00	0.00	0.00			
8	В	31.58	33.14	4.00	0.00	0.00	0.00	0.00			
11	D	-0.46	-5.02	8.00	15.00	0.00	0.00	1.00			
14	Α	50.99	81.81	8.00	4.00	0.00	0.00	0.90			
15	Α	46.68	90.49	8.00	287.00	0.00	0.00	0.90			
17	С	43.57	34.41	1.80	200.00	0.00	0.00	0.00			
18	С	44.45	32.02	1.80	200.00	0.00	0.00	0.00			
19	С	45.39	29.43	1.80	200.00	0.00	0.00	0.00			
20	О	41.32	32.12	1.80	20.00	0.00	0.00	0.00			
21	С	42.34	29.64	1.80	20.00	0.00	0.00	0.00			
28	В	40.81	40.86	4.50	184.00	0.00	0.00	0.00			
29	D	18.38	0.81	8.00	120.00	0.00	0.00	1.00			
30	D	51.95	17.62	8.00	121.00	0.00	0.00	1.00			
31	Е	73.10	32.43	8.00	330.00	0.00	0.00	1.00			
32	Α	65.74	50.23	8.00	40.00	0.00	0.00	1.00			
33	D	63.45	69.41	8.00	191.00	0.00	0.00	1.00			



# Horizontal Illuminance (lux)

Grid 1



## Results

Eav	10.56
Emin	1.55
Emax	58.80
Emin/Emax	0.03
Emin/Eav	0.15

Class P4 Minimum: 1.5Lux



# Horizontal Illuminance (lux)

Grid 1



## Results

Eav	10.56
Emin	1.55
Emax	58.80
Emin/Emax	0.03
Emin/Eav	0.15

Class P4 Minimum: 1.5Lux



#### 6. **CONCLUSION**

The scheme has been designed to comply with Class P4 of EN 13201-1-5

Table 1 - EN 13201-1-5-Table 3 - Class P Lighting Table

Class	Horizont	al illuminance	Additional requirement if facial recognition is necessary			
	Ē a [minimum maintained]	E <sub>min</sub> [maintained] lx	E <sub>v,min</sub> [maintained] lx	E <sub>sc,min</sub> [maintained] lx		
P1	15,0	3,00	5,0	5,0		
P2	10,0	2,00	3,0	2,0		
Р3	7,50	1,50	2,5	1,5		
P4	5,00	1,00	1,5	1,0		
P5	3,00	0,60	1,0	0,6		
P6	2,00	0,40	0,6	0,2		
P7	performance not determined	performance not determined				

<sup>&</sup>lt;sup>a</sup> To provide for uniformity, the actual value of the maintained average illuminance shall not exceed 1.5 times the minimum  $\bar{E}$  value indicated for the class.

NOTE 4 A high colour rendering contributes to a better facial recognition.

(13201-5, 2015) The P classes in Table 3 are intended for pedestrian and pedal cyclist on footways, cycleways, emergency lanes and other road areas lying separately along the carriageway of a traffic route and for residential roads, pedestrian streets, parking places, schoolyards, etc